The OTT Challenge

Eric Leung Senior Network Architect Akamai Technologies





The Akamai Intelligent Platform

The world's largest on-demand, distributed computing platform delivers all forms of web content and applications

The Akamai Intelligent Platform:





Typical daily traffic:

- More than **3 trillion** requests served
- Delivering over 60 Terabits/second



What is OTT?





What is OTT?

Over-the-top content (OTT) is the text, images, audio, video, and other media content delivered over the Internet without the involvement of a multiple-system operator (MSO) in the control or distribution of the content.

The Internet provider may be aware of the contents of the IP packets but is not responsible for, nor able to control, the viewing abilities, copyrights, and/or other redistribution of the content.

OTT refers to content from a third party that is delivered to an end-user, with the ISP simply transporting IP packets.

Ref from: https://en.wikipedia.org/wiki/Over-the-top_content



What is OTT?

Туре	Old Way
Voice Calling	Telephony System / PSTN
Messaging	SMS over GSM
Music and Video	VHS/VCD/DVD over retail / rental stores
Television	Cable/Fiber/Terrestrial/Satell ite broadcasting System



General Video Streaming Architecture

Live Streaming



Live streaming refers to online streaming media simultaneously recorded and broadcast in real time to the viewer

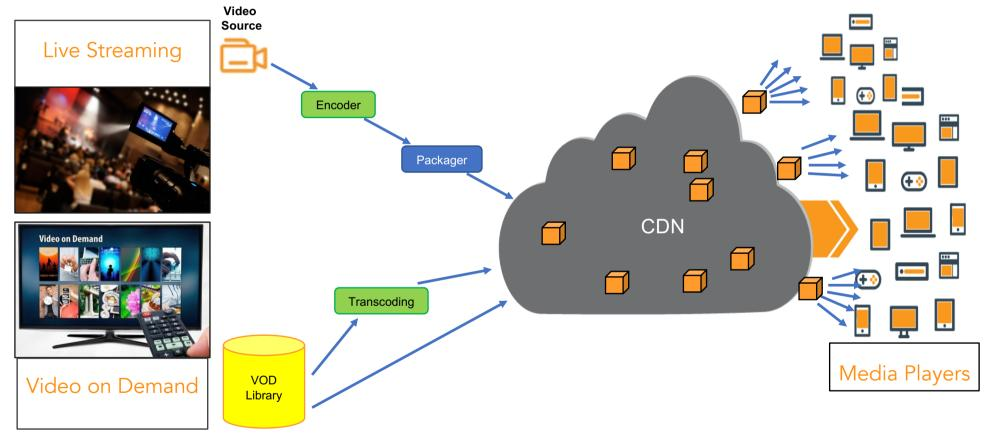


Video on Demand

Video on demand (VoD) allows users to select and watch video content of their choice. Users have a catalog of available videos to choose from.



General Video Streaming Architecture

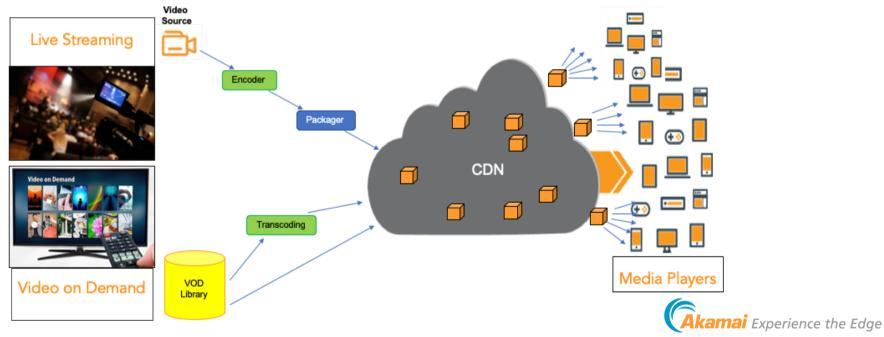




What is the challenge?

By definition, no single entity is responsible for the end to end quality. For example:

- Broadcasters are responsible for Video Sources
- CDN is responsible for Ingest Servers and Delivery
- Local carrier is responsible for First Mile and Last Mile
- End User is responsible for the home wifi and Device



What is the challenge?

Who is responsible for the performance?



All of us are the stake holders ©



What are the Expectations?





End Users Expectations

Access the video content from anywhere, any devices, anytime Mobile network / Wifi / home broadband from subway, bus, café, home; etc Multi-device such as Tablet, Phone, Set Top Box, Game Console, Laptop; etc

Fast startup times and minimal delay Video plays instantly Minimal buffering time and delay

Video quality comparable to Traditional / Linear TV Higher bit rate e.g. HD / 4K / 8K Minimal re-buffering or freezing



End Users Expectations (Cont.)

Minimal/No Ads

Minimal/No subscription fee

Personalised and Interactive video

Varieties of content such as K-PoP, Japan Animation, Hollywood, Bollywood Localised content such as language and culture End user can consume or broadcast Live Streaming on gaming and daily life



Content/Broadcaster Expectations

Audience Engagement Concurrent viewers, visits, plays, play duration, low abandonment rate Personalize and Interactive Content

Quality Video Availability, startup time, re-buffering, bit rate

Monetise Content / Traffic Premium Content / Subscription Base Target advertising



Content/Broadcaster Expectations (Cont.)

Copyright Protection DRM / Media Encryption / End to end SSL

Support all devices, platforms and formats Flash, Silverlight, iOS apps, Android and HTML5

Scalable capacity for Traffic Spikes Popular concert / sporting event / user generated live content Popular drama series / movies launch

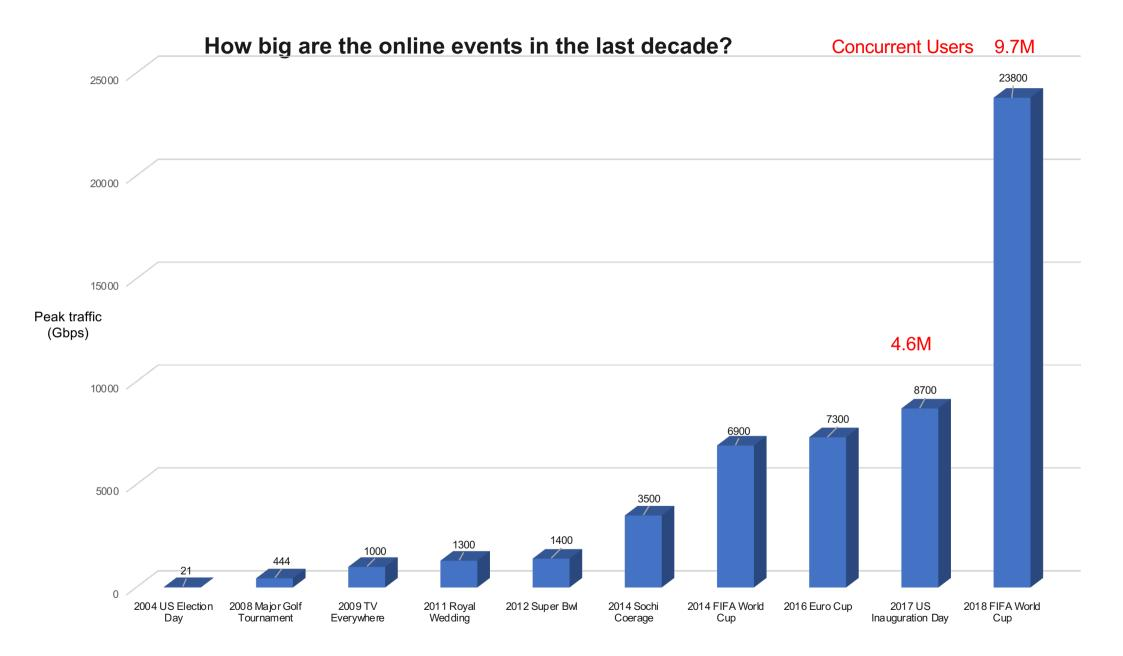
Low Cost of delivery



The OTT Trend







Partnership with Hotstar – IPL 2018





"We are delighted that Akamai has been a partner that has always walked in step with our ambitions and delivered the scale that we seek." – Ajit Mohan, CEO, Hotstar

Another record breaking during IPL 2019

Hotstar records 18.6 million concurrent viewers streaming IPL final

Sindhu Hariharan | TNN | May 14, 2019, 13:36 IST

Ad

Tips for dark men to increase style quotient



Members of Mumbai Indians celebrate their win in the VIVO IPL T20 cricket final match between Mumbai Indians a... Read More

CHENNAI: <u>Streaming</u> platform <u>Hotstar</u> said it set a new record on Sunday during the finals of <u>IPL</u> 2019, when it recorded its highest reach of 18.6 million <u>concurrent viewers</u> for the battle between Mumbai Indians and Chennai Super Kings. The match with a nail-biting finish saw the streaming giant beat its own earlier record of 12.7 million concurrent users, achieved during an earlier game in the same tournament. With 18.6 Million Simultaneous Viewers Streaming VIVO IPL, Hotstar Shatters Viewership Record Again Delivered on Akamai, concurrent streaming viewers on Hotstar grew by more than 80 percent over 2018

Mumbai/Bangalore, IN | May 20, 2019



The twelfth edition of the VIVO IPL cricket tournament concluded with another high for reported online viewership. Hotstar, India's largest premium streaming platform, leveraged Akamai Technologies, Inc. (NASDAQ: AKAM), the intelligent edge platform to live stream the VIVO IPL 2019 final between the Mumbai Indians and Chennai Super Kings to 18.6 million concurrent viewers.

The VIVO IPL 2018 edition saw Hotstar and Akamai shatter multiple records for reported concurrency in quick succession. In 2019, Hotstar had already created history during the first three weeks of the VIVO IPL by exceeding its total viewership of 2018. During the course of the final match between Mumbai Indians and Chennai Super Kings, the average concurrent viewership of 11.1 million users was higher than the peak concurrency set during the VIVO IPL 2018 final with 10.3 million users. This average concurrency was bolstered by Hotstar growing its platform reach from 202 million users during the 2018 IPL tournament to over 300 million users during the course of this years' tournament.

:dge

A NEW LIVE STREAMING RECORD

253 PEAK SIMULTANEOUS VIEWERS

India Vs. NZ ICC Cricket World Cup 2019 Semifinals



3 6 P

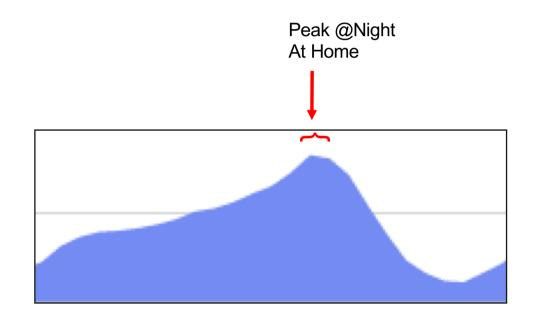


Transformation of Traffic Pattern



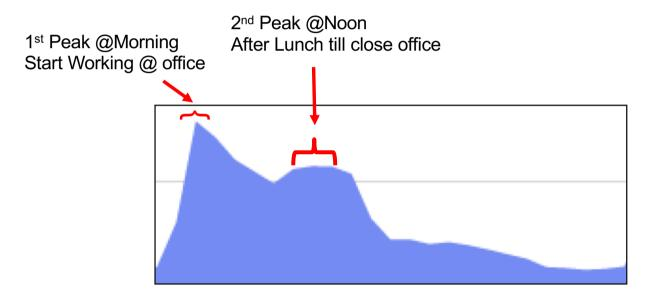


Classic Traffic Pattern : Residential Internet



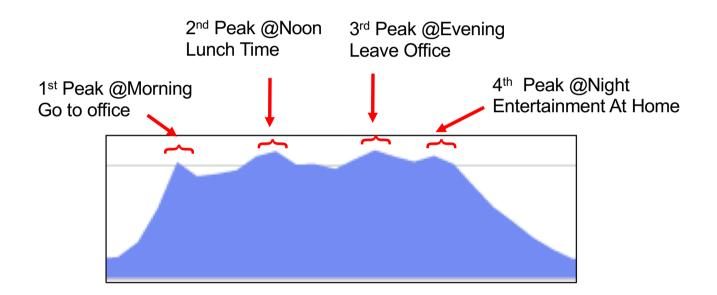


Classic Traffic Pattern : Corporate Internet



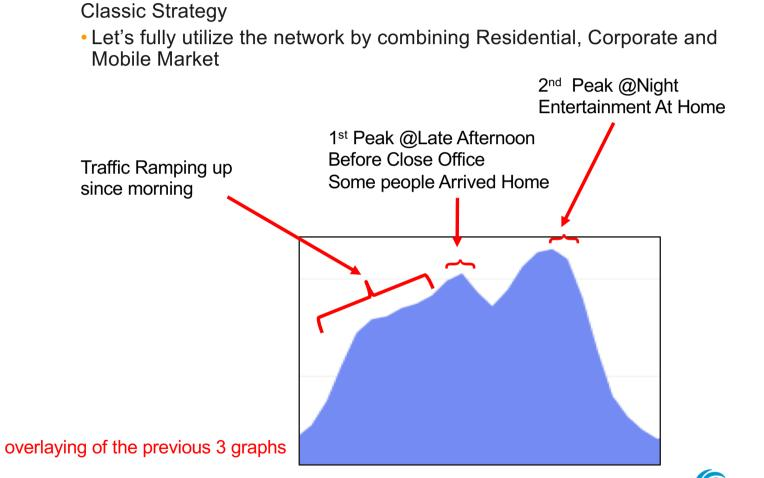


Classic Traffic Pattern : Mobile Internet





Classic Traffic Pattern : Resident, Corporate & Mobile Internet





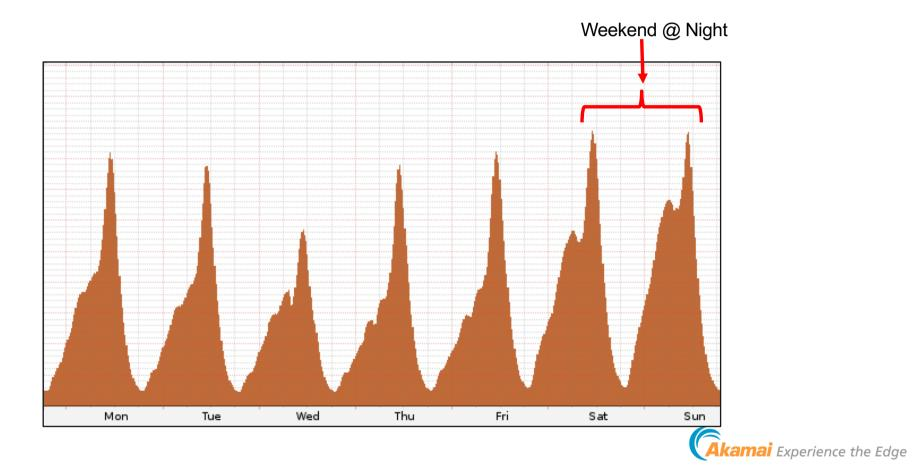
Transformation of Traffic Pattern





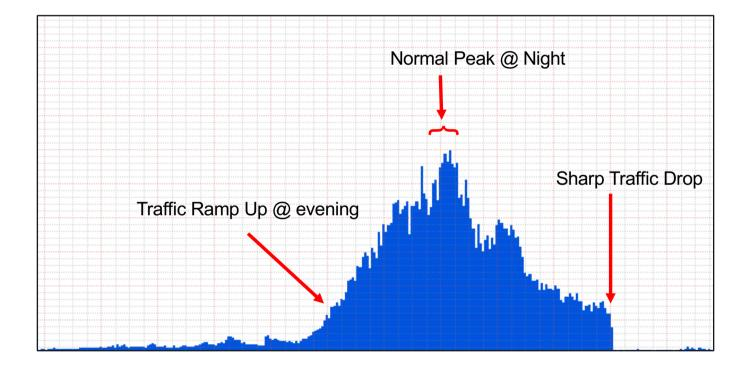
OTT Traffic Pattern: Video on Demand

 Weekday total traffic is higher than weekend, but users consume more video in the weekend and holidays



OTT Traffic Pattern: Live TV Streaming

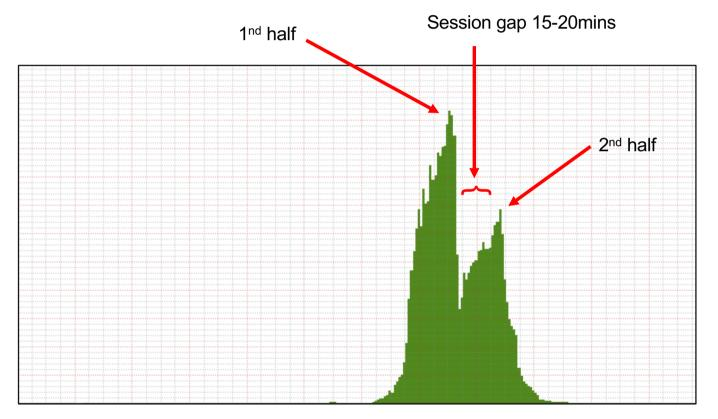
• Most users offline and go to bed on 11pm every night





OTT Traffic Pattern: Live Sport Event

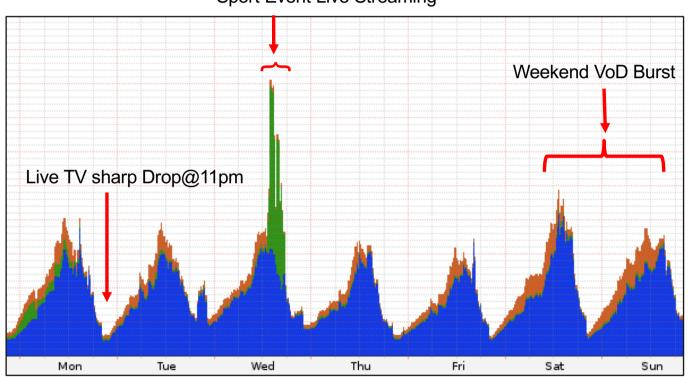
- The traffic is multiple times of baseline
- V shape traffic pattern





OTT Traffic Pattern: Explain the new Norm

• Let's overlay the 3 graphs and color it

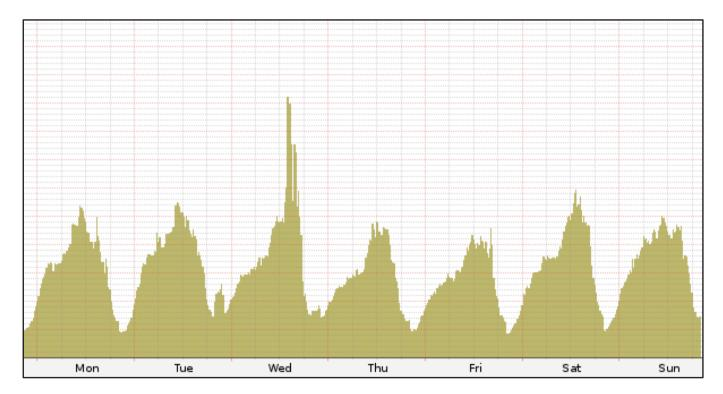


Sport Event Live Streaming



OTT Traffic Pattern: Explain the new Norm

- There is also e-commerce, software update and all kinds of traffic
- How can ISPs interpret it?





Challenges and Approaches





Challenges for Akamai?

- Akamai does not own or produce the content
- Different content owners are having different requirement and delivery workflow

Features:

- Broad Protocol support for ingest live
 - Eg. RTMP, HLS, HDS, Microsoft Smooth, MPEG-DASH
- Support Pre-packaged or pre-encrypted video
- Support Stream Packaging for original video
 - On-the-fly packaging and off-line on the cloud pre-packaging
- Support Media Encryption for clear video
 - Encrypt video with HTTP or SSL delivery option
- Broad Protocol Support for delivery
 - HTTP based live and on demand streaming media
 - Eg. HLS, HDS, Microsoft Smooth, MPEG-DASH
- Token Authentication to prevent link sharing
- Content Targeting to manage content availability by IP address /Geo Association



Challenges for Akamai?

Each feature consumes different CPU cycles on the server Similar to router ⁽²⁾ E.g. Encryption uses more CPU cycles

Live Streaming does not require large disk size Everyone basically watching the same video segment at the same time. Only required to cache for a short period of time Hit rate is usually good in popular Live Streaming event

Video on Demand requires large disk size Everyone starts watching different video at irregular time Higher cache hit rate reduce video re-buffering Better Transit Savings for ISP

Each ISP is having different mixture of traffic types, and it varies along the time!

The same hardware delivers very different throughputs with different traffic profiles, it is challenging to determine what and how many servers to deploy in every ISP partners' network

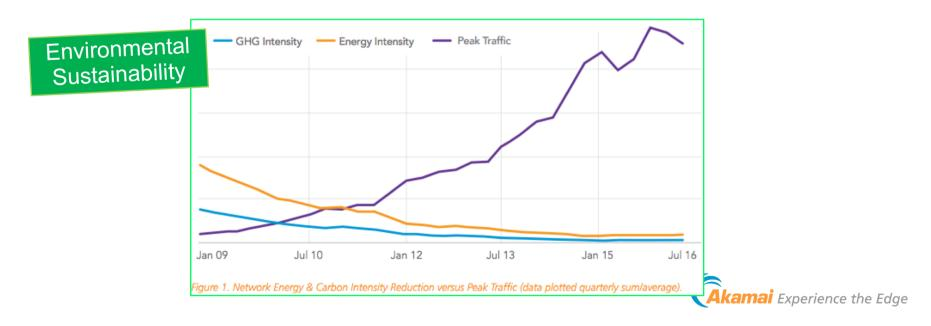


Our Approach : Hardware

Prefer to purchase new generation servers whenever possible with:

- Higher Processing Power
- Faster network interface 1G → 2xGE link bundle → 10G → 2x10G link bundle
- More and Bigger SSD and Hard Disk
- Lower power consumption

Goal: Increase throughput per server in each server generation



Our Approach : Software

- TCP Optimization and FastTCP
- UDP Technology including Proprietary UDP protocol, QUIC support
- P2P Technology Algorithm to improve Live video quality
- Optimize kernel to improve server throughput
- Adaptive Bitrate Streaming according the connection type (e.g., Mobile / Broadband)
- Enhance Media Architecture over time



UDPEQUIC

P2P@Octoshape



Our Approach : Operation

24x7 Broadcast Operations Control Center (BOCC) to proactively monitor and support mission critical Live events



Akamai Opens Broadcast Operations Control Center To Support OTT Video Providers
https://www.akamai.com/us/en/about/news/press/2016-press/akamai-opens-broadcast-operations-control-senter.jsp
https://www.akamai.com/us/en/about/news/press/2016-press/akamai-opens-broadcast-operations-control-senter.jsp
https://www.akamai.com/us/en/about/news/press/2016-press/akamai-opens-broadcast-operations-control-senter.jsp
https://www.akamai.com/us/en/about/news/press/2016-press/akamai-opens-broadcast-operations-control-senter.jsp

Our Approach : Capacity Planning Cycle

- Closely collaborate with ISPs
- Review the traffic profiles
- Localize traffic in each metro
- Lower distance to end users
- Maximize burst capability
- Reduce ISP backbone and Transit usage
- Peer with ISP on all commonly present IX
- Encourage IPv6 to both ISPs and Content Owners, which usually improve throughput and removes CGNAT in many scenarios



What can ISPs do?





What can ISPs do?

Know your end users (traffic pattern, distribution, etc)

Monitor end user performance statistics

Understand the trend and popular festival / events

Attend conference and NOGs to understand the new trend

Subscribe the internet reports eg. Akamai SOTI report*

Understand how different CDNs deliver traffic

Closely collaborate with CDNs and Content/Broadcaster for market trend and capacity planning

Explore new technologies (e.g. P2P, Multicast, LTE-B, etc)







Summary

- End users expect OTT to be comparable or better than Linear TV
- By OTT definition, no single entity is responsible for the end to end quality, we all are the stakeholders
- The best solution is collaboration among all stake holders to ensure the end user experience
- ISP can collaborate with CDN closely for understanding the trend and capacity planning
- Akamai ensures the quality delivery by improving hardware, software and operation
- Akamai collaborates with ISP closely on capacity planning and building



Questions?

Eric Leung <u>taleung@akamai.com</u>

More information: Peering: <u>http://as20940.peeringdb.com</u> <u>http://as32787.peeringdb.com</u>

State of the Internet Report: https://www.akamai.com/us/en/resources/our-thinking/state-of-the-internet-report/





